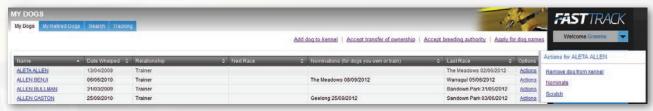


Nominate a greyhound

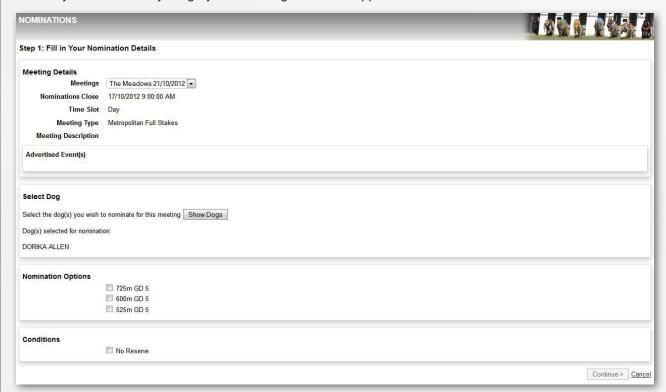
- Log in to FastTrack.
- 2. On the blue menu, click the My Dogs tab.



- 3. Next to the dog you want to nominate, click the **Actions** link.
- Click Nominate.



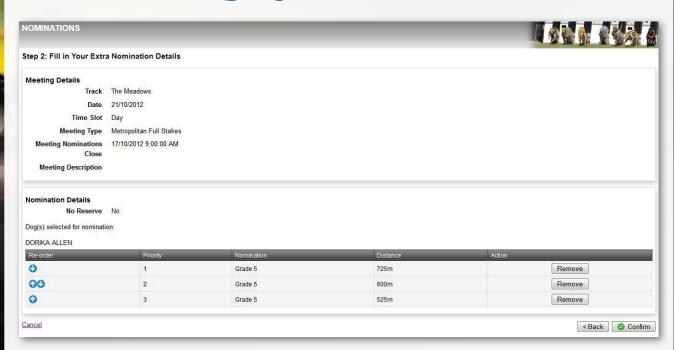
5. Select the **Meeting**. FastTrack displays the **Meeting Details**. Only the races that your greyhound is eligible for will appear.



- 6. Under Nomination Options, select one or more combinations of distance and grade.
- 7. If you wish, under Conditions, you can select No Reserve.
- 8. Click Continue.



Nominate a greyhound - continued



- 9. To rearrange the nominations in order of preference, click the Move Up 🕡 or Move Down 🔮 icons.
- 10. To remove a nomination, click the **Remove** button next to it.
- 11. Click Confirm.



12. Click Submit.



- 13. Note your receipt number.
- 14. Click Close.

12/03/2013



Nominate multiple greyhounds

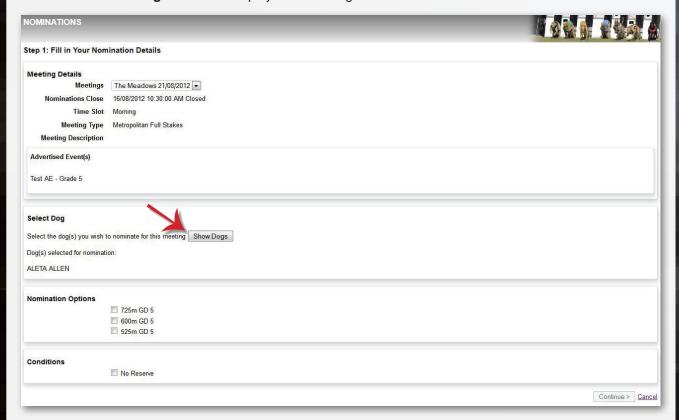
- 1. Log in to FastTrack.
- 2. On the blue menu, click the My Dogs tab.
- 3. Next to one of the dogs you want to nominate, click the Actions link.



Click Nominate.



5. Select the Meeting. FastTrack displays the meeting details.



6. Click Show Dogs.

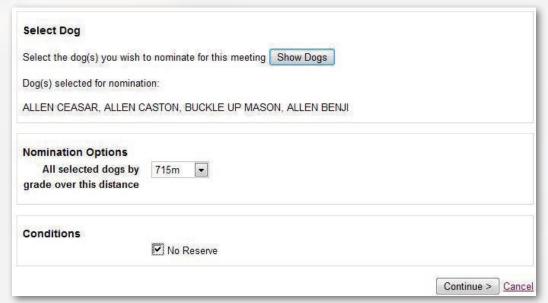




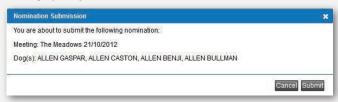
Nominate multiple greyhounds - cont.



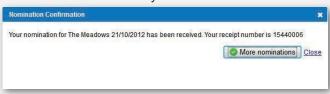
- 7. Select the dogs you want to nominate.
- 8. Scroll to the bottom and click Confirm.



- 9. Under Nomination Options, select one or more combinations of distance and grade.
- 10. If you wish, under Conditions, you can select No Reserve.
- 11. Click Continue.
- 12. Click Confirm.



13. Check the details of your nominations and click Submit.



14. Note your receipt number and click Close.

12/03/2013

